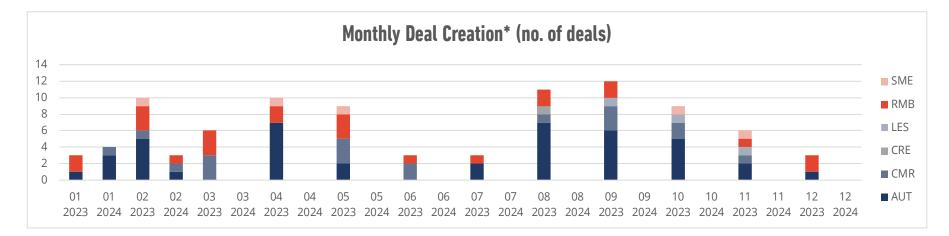


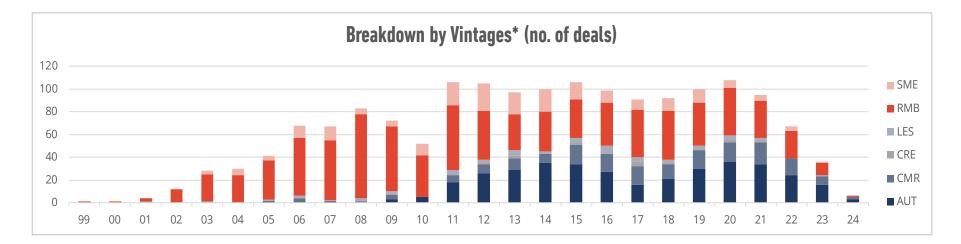
# ABS MARKET COVERAGE MARCH 2024





### **DATASET COMPOSITION AS OF 29 FEB 2024**

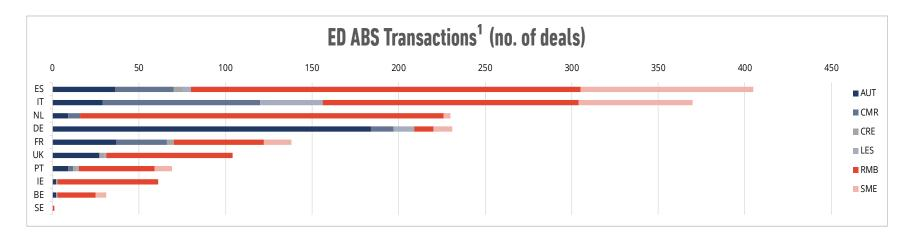


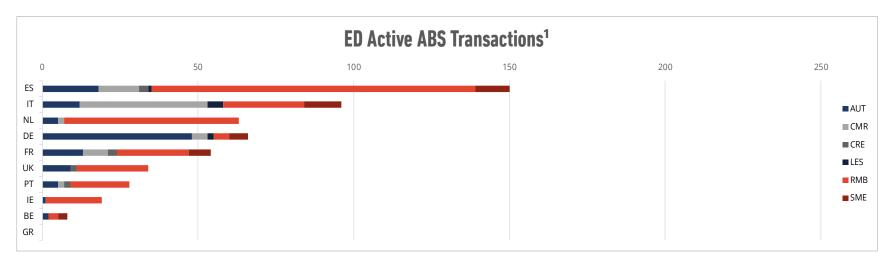


Source: European DataWarehouse



# DATASET COMPOSITION AS OF 29 FEB 2024

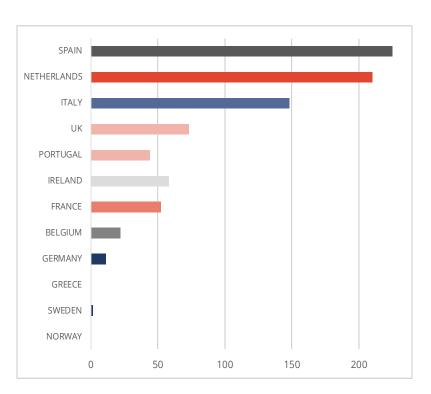




<sup>1</sup> Austria, Sweden, Norway, Finland and Luxembourg are not included in the chart



### **RMBS** A total of 783 RMBS Deals & 16.62mn loans or loan parts



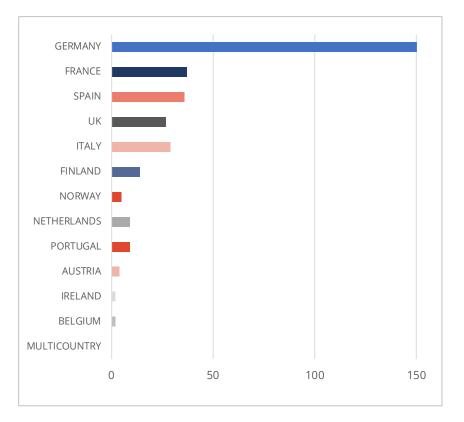
### DEALS

### NETHERLANDS FRANCE SPAIN ITALY UK BELGIUM GERMANY PORTUGAL IRELAND SWEDEN GREECE 0 1000 2000 3000 4000

LOANS OR LOAN PARTS

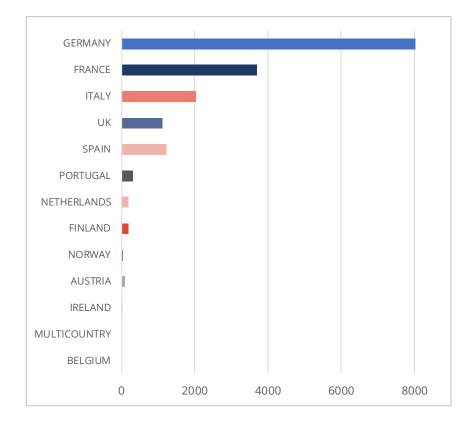


### **AUTO** A total of 296 AUTO Deals & 17.98mn loans or loan parts



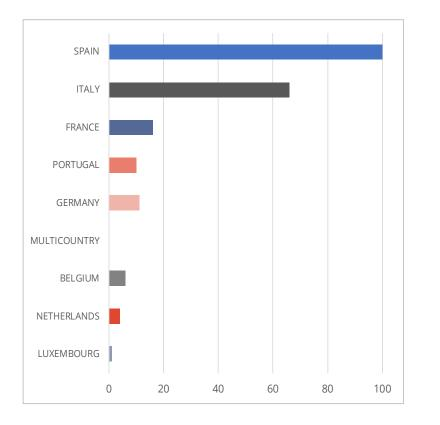
### DEALS

### LOANS OR LOAN PARTS



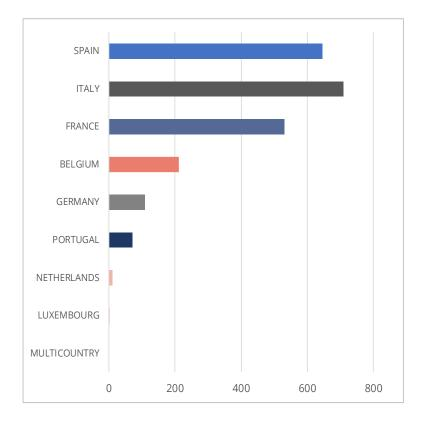


### **SME** A total of 208 SME Deals & 2.29mn loans or loan parts



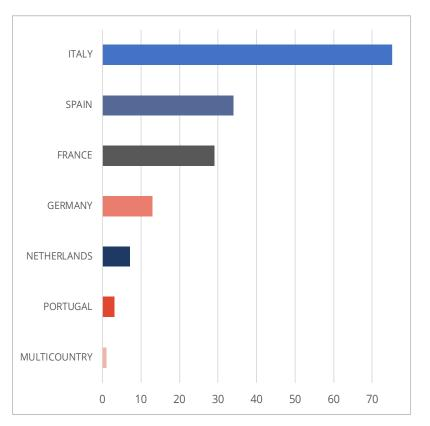
#### DEALS

### LOANS OR LOAN PARTS



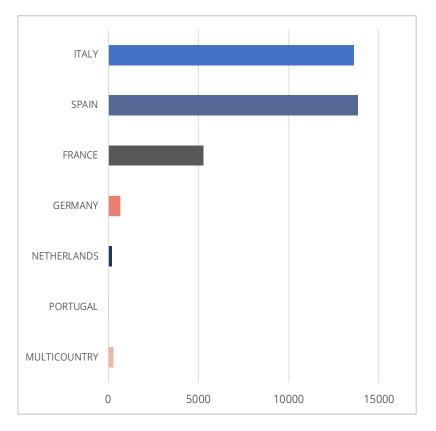


### **CONSUMER** A total of 150 Consumer Deals & 33.93mn loans or loan parts



### DEALS

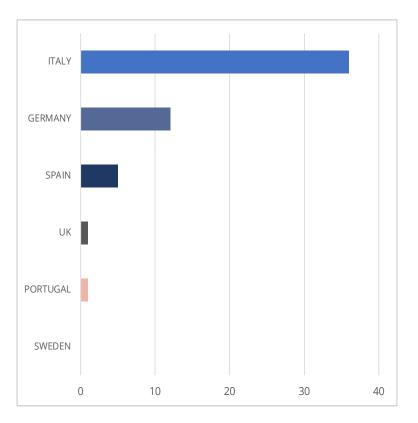
### LOANS OR LOAN PARTS



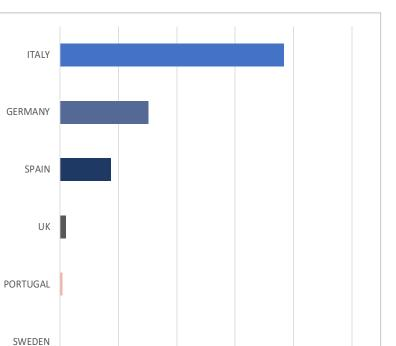


## LEASING

### A total of 53 Leasing Deals & 0.64mn loans or loan parts



### DEALS



### LOANS OR LOAN PARTS

The loan count calculation is based on the total number of loans reported in the latest submission only for each transaction. All amounts in 000s (k)

200

300

400

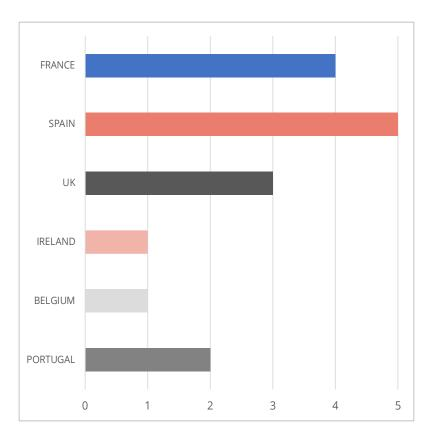
500

0

100

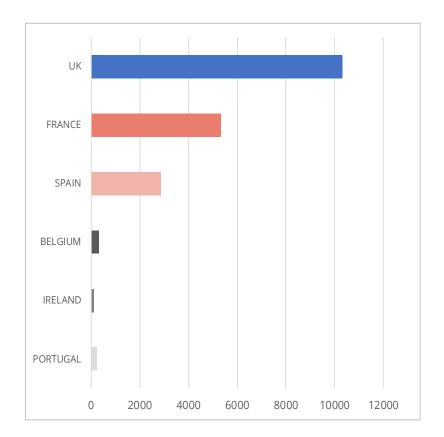
# **CREDIT CARD**

### A total of 14 Credit Card Deals & 19.21mn loans or loan parts



### DEALS

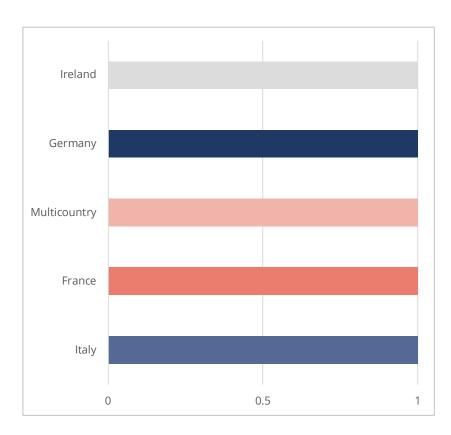
### LOANS OR LOAN PARTS



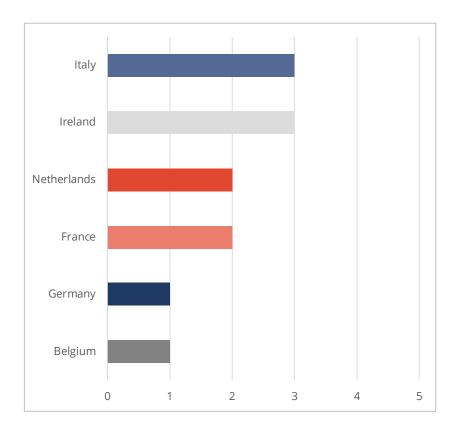


## **CMBS**

### A total of 5 CMBS Deals & 12 Loans or loan parts



### DEALS



The loan count calculation is based on the total number of loans reported in the latest submission only for each transaction. All amounts in 000s (k)

#### LOANS



# THANK YOU//CONTACT US

#### **EUROPEAN DATAWAREHOUSE GMBH**

Walther-von-Cronberg-Platz 2

- 60594 Frankfurt am Main
- www.eurodw.eu
- enquiries@eurodw.eu
- ¥ +49 (0) 69 50986 9017

This presentation (the "Presentation") has been prepared by European DataWarehouse GmbH (the "Company") and is being made available for information purposes only. The Presentation is strictly confidential and any disclosure, use, copying and circulation of this Presentation is prohibited without the consent from the Company. Information in this Presentation, including forecast financial information, should not be considered as advice or a recommendation to investors or potential investors in relation to holding, purchasing or selling securities or other financial products or instruments and does not take into account your particular investment objectives, financial situation or needs. No representation, warranty or undertaking, express or implied, is made as to the accuracy, completeness or appropriateness of the information and opinions contained in this Presentation. Under no circumstances shall the Company have any liability for any loss or damage that may arise from the use of this Presentation or the information or opinions contained herein. Certain of the information contained herein may include forward-looking statements relating to the business, financial performance and results of the Company and/or the industry in which it operates. Forward-looking statements concern future circumstances and results and other statements that are not historical facts, sometimes identified by the words "believes", expects", "predicts", "intends", "projects", "plans", "estimates", "aims", "foresees", "anticipates", "targets", "may", "will", "should" and similar expression. The forward-looking looking statements, contained in this Presentation, including assumptions, opinions and views of the Company or cited from third party sources are solely opinions and forecasts which are uncertain and subject to risks.